



# < Indications >

- Intervertebral disk disorders
  - ► Spinal canal stenosis
    - Chronic back pain
      - ► Pain syndrome

# **Epidural Endoscopic Catheter**

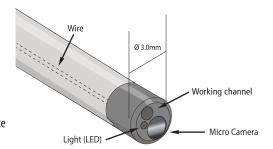




## Micro endoscope

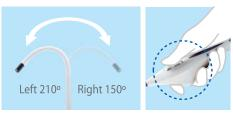
∠ DOLPHIN is an ultra-small endoscope consisting of a 3mm tube with a camera,
a lever for handling this tube and camera, optical fibers, and a fluid tunnel for conveying light.
It captures the inside of the human body through the camera attached to the front tip of the tube and the light source conveyed through the optical fibers.

When you connect the camera connection wire to the light device, the embedded camera and optical fibers (light) are immediately activated, and you can capture the images of the desired site and inject drugs from the front end of the main tube.



## Free tube angle adjustment

You can rotate DOLPHIN up to 210° to the left and 150° to the right by rotating the lever on it.

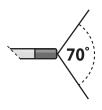


• Steerable tip

• Steering Lever

#### Wide view

The wide-view angle of about 70° reduces blind spots when you capture the diseased area.





## **Clear image**

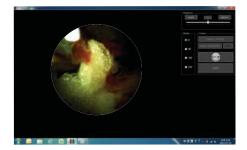
DOLPHIN has a high-performance camera whose resolution is at least four times as high as those of the competing products, and offers unequalled image quality, enabling more accurate diagnosis and operation (when Spine is applied).





# **Easy-to-use Program**

DOLPHIN offers a dedicated application program for image capture and video recording that is easy, simple and intuitive.



#### View box for controlling the illumination intensity

The aluminum case's features include compact size, stable weight, and simple control.

It is convenient because you can directly adjust the illumination intensity on the view box itself instead of the PC.



## Minimization of patient's wound and pain

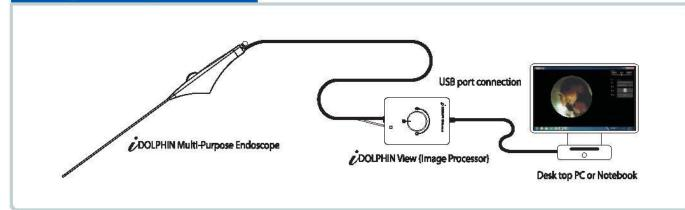
A slender tube with a 3 mm diameter minimizes the cutting area, which reduces the pain and recovery time of the patient's wound.

#### **Safe from infection**

Infection is a great concern for medical staff.

You do not have to worry about infection because 
ODLPHIN is a sterilized disposable product.

# Configuration of DOLPHIN



# **OOLPHIN-S** specifications

Туре	Multi-Purpose Micro Endoscope	
Operating System	300mm	
Field of View	Min. 70°	
Angleof deflection	(L) 170° / (R) 170°	
Rating(Electrical requirements)	Max. 3.6 mW, 1.8 V / 2 mA	
Effective pixels 62,500 (250 x 250)		

# **UDOLPHIN-V**IEW specifications

Type Electrical Specification		Light source 0.5 mA / 2.5 W 5.0V DC
Control	0 to 100 knob	
Frame rate	!	44 fps(frame/sec)

## Desktop (or laptop) (Recommended)

Item	Specification
Operating System	Microsoft Windows 7, 8, 10
Processor	Intel Dual Core or more
Memory	4 GB RAM
Storage	2 GB available HD space
Resolution	1024 x 768 minimum display resolution

### METABIOMED COLLTD

270,Osongsaengmyeong1-ro,Osong-eup,Heungdeok-gu, Cheongju-si,Chungcheongbuk-do,Korea Tel: +82-43-216-0433 Fax:+82-43-217-1988 E-mail: idolphin@meta-biomed.com Web site: http://www.meta-biomed.com